



Aesthetics and technology

Metal Mesh Laminate Collection glasses are suitable for shaping various pieces of furniture, partition walls for interiors and glass facades. The structure of the weave, highlighted by a metal layer and further enlivened in the interaction with light, achieves a strong aesthetic impression. With partition walls and doors, depending on the type of metal mesh and its density, greater or lesser transparency of the glass can be achieved, which affects the creation of privacy and intimacy in the space.

bokart.glass




FINE MESH 35 GOLD



FINE MESH 35 PLATINUM

bokart.glass



FINE MESH 50 GOLD



FINE MESH 50 SILVER



FINE MESH 50 COPPER



FINE MESH 50 BRONZE

bokart.glass



FINE MESH 50 INOX



FINE MESH 55 SILVER



FINE MESH 55 COPPER



FINE MESH 55 BRONZE

bokart.glass



DIAGONAL MESH 25 SILVER



DIAGONAL MESH 25 COPPER

bokart.glass



GOLD WEAVE



SILVER WEAVE

bokart.glass




BRONZE WEAVE




MULTIPLE GOLD

bokart.glass




MULTIPLE SILVER



MULTIPLE BRONZE

bokart.glass



ROPE GOLD



ROPE COPPER

K					
MAX. DIMENSIONS	THICKNESS	SAFETY TREATMENT	GLASS TYPE	PROCESSING OPTIONS	APPLICATIONS
3100 x 1500 mm	9, 11, 13, 17, 21 mm	laminated, tempered and laminated	low iron, float, blue, bronze, grey, green	drilling holes, cnc cutouts, shaping	balustrade, cladding, doors, dividers, feature walls, partitions